٦İ

<b>CHKISTIE</b> No: 010-105847-02 Rev: 3					
		<b>REVISION #</b>	ECO #	REVISION #	ECO #
		1	16-1025	3	16-2905
		2	16-2571		
Title: Christie F-IMB Security Policy Product(s): Christie F-IMB 4K Integrated Media Block (IMB)					
Prepared by:	Kevin Draper				
Prep'd Date:	03/04/2015				
Last Updated:	06/16/2016				

### **Detailed Revision History**

Revision	Description of Changes	Date
1	Initial Public Release	03/08/2016
2	Clarification of Physical Security and Security Rules	05/25/2016
3	Updates to Section 8	06/16/2016

This document may only be reproduced in its entirety without revision including this statement.

Copyright ©2016 Christie Digital Systems Canada Inc.

#### **Table of Contents**

1.	S	СОРЕ	5
1	.1	Reference Documents	5
2.	P	RODUCT OVERVIEW	5
2	.1	VALIDATED MODULE VERSIONS	5
3.	S	ECURITY LEVELS	6
4.	Μ	IODES OF OPERATION	7
5.	С	RYPTOGRAPHIC BOUNDARY	7
6.	B	LOCK DIAGRAM	10
7.	A	PPROVED ALGORITHMS	11
8.	N	ON-APPROVED ALGORITHMS	.11
9.	P	ORTS AND INTERFACES	.12
10.		AUTHENTICATION	.12
11.		ROLES AND SERVICES	.13
1	1.1	Crypto Officer Services	.13
1	1.2	USER SERVICES	.13
1	1.3	UNAUTHENTICATED SERVICES	.13
1	1.4	NON-APPROVED SERVICES	.14
12.		CRITICAL SECURITY PARMETERS & PUBLIC KEYS	.17
1	2.1	CRITICAL SECURITY PARAMETERS (CSPs)	.17
1	2.2	PUBLIC KEYS	.17
13.		PHYSICAL SECURITY	.18
14.		OPERATIONAL ENVIRONMENT	.18
15.		SELF-TESTS	.19
16.		MITIGATION OF OTHER ATTACKS	.19
17.	20 SECURITY RULES		
18.	8. ACRONYMS		
19.	9. APPENDIX A: CRITICAL SECURITY PARAMETERS		
20.		APPENDIX B: PUBLIC KEYS	22

#### **Table of Figures**

Figure 1 Front view of Christie F-IMB	7
Figure 2 Top View of Christie F-IMB	8
Figure 3 Bottom View of Christie F-IMB	9
Figure 4 Module Block Diagram	10

#### List of Tables

Table 1 Reference Documents	5
Table 2 Validated module versions	5
Table 3 FIPS 140-2 Security Levels	6
Table 4 Ports and Interfaces	12
Table 5 Roles and Required Identification and Authentication	12
Table 6 Strength of Authentication Mechanism	12
Table 7 Crypto Officer Services	13
Table 8 User Services	13
Table 9 Unauthenticated Services	13
Table 10 Non-Approved Services	16
Table 11 Public Keys	17
Table 12 Inspection/Testing of Physical Security Mechanisms	18
Table 13 Mitigation of Other Attacks	19

## 1. SCOPE

This document is the Cryptographic Module Security Policy for the Christie F-IMB 4K Integrated Media Block (IMB) (also referred to herein as the Christie F-IMB, the cryptographic module, or simply the module). This policy is a specification of the security rules under which the Christie F-IMB operates and meets the requirements of FIPS 140-2 Level 2.

#### **1.1 REFERENCE DOCUMENTS**

Document No.	Description
FIPS PUB 140-2	Security Requirements For Cryptographic Modules [FIPS PUB 140-2] ( <u>http://csrc.nist.gov/publications/fips/fips140-2/fips1402.pdf</u> )

 Table 1 Reference Documents

# 2. PRODUCT OVERVIEW

The Christie F-IMB is a multi-chip embedded cryptographic module. In the FIPS Approved mode of operation, the module only provides the "Upgrade" service.

In the non-Approved mode of operation the module is a DCI-compliant integrated media block solution to enable the playback of the video, audio and timed text essence on a Christie "Fusion" Series 3 digital cinema projector (2K or 4K projector). The F-IMB enables playback of encrypted cinema content packaged as an industry standard Digital Cinema Package (DCP). The F-IMB supports playback of digital cinema content from a network attached storage (NAS) device.

### 2.1 VALIDATED MODULE VERSIONS

The validated module consists of the following:

Hardware version	Firmware version
000-105081-01	1.6.0-4363

Table 2 Validate	l module	versions
------------------	----------	----------

# 3. SECURITY LEVELS

The IMB is tested to meet the FIPS security requirements shown in Table 3.

FIPS 140-2 Security Requirements	Security Level
1. Cryptographic Module Specification	2
2. Cryptographic Module Ports and Interfaces	2
3. Roles, Services and Authentication	3
4. Finite State Model	2
5. Physical Security	3
6. Operational Environment	N/A
7. Cryptographic Key Management	2
8. EMI/EMC	2
9. Self-Tests	2
10. Design Assurance	3
11. Mitigation of Other Attacks	N/A
FIPS Overall Level	2

Table 3 FIPS 140-2 Security Levels

### 4. MODES OF OPERATION

The Christie F-IMB provides a FIPS Approved mode of operation and a non-Approved mode of operation.

To determine that the module is running in a FIPS Approved mode of operation, the operator shall verify the FIPS LED status:

- Orange module is running power-up self-tests.
- o Green module has successfully performed self-tests and is running in FIPS mode.
- o Red module has entered an error state; all cryptographic operations are inhibited.

In the FIPS Approved mode of operation, the module only provides the "Upgrade" service.

# 5. CRYPTOGRAPHIC BOUNDARY

The illustrations below indicate the cryptographic boundary and the physical ports defined on the boundary.

The cryptographic boundary is the outer physical perimeter of the module's PCB board; the effective security boundary is the physical perimeter of the module's metal Security Enclosure.

Everything outside the metal Security Enclosure is excluded from FIPS 140-2 Requirements. Unlabelled connectors are not interfaces on the cryptographic boundary.




Figure 1 Front view of Christie F-IMB




Figure 2 Top View of Christie F-IMB

Security Policy

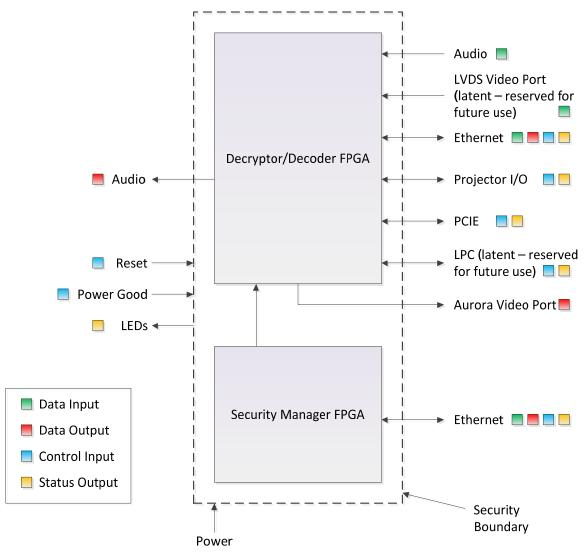
#### 010-105847-02 - Rev 3

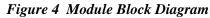
06/16/2016



Figure 3 Bottom View of Christie F-IMB

## 6. BLOCK DIAGRAM





# 7. APPROVED ALGORITHMS

The cryptographic module supports the following Approved algorithms in the FIPS Approved mode of operation:

- Asymmetric Key Signature Verification
  - o RSA (2048 bits) Cert #1062
- Secure Hash Standard (SHS)
  - o SHA-256 Cert #1788

# 8. NON-APPROVED ALGORITHMS

The cryptographic module supports the following non-Approved algorithms in the non-Approved mode of operation:

- TI ECDH considered as non-security relevant data obfuscation (plaintext) and only used to interoperate with legacy equipment
- ANSI X9.31 DRNG
- FIPS 186-2 DRNG
- NDRNG
- MD5
- RSA 2048 (non-compliant: Digital Signature Generation: RSA-2048 with SHA-1 and RSA-2048 with SHA-256; Digital Signature Verification: RSA-2048 with SHA-1; RSA-2048 Decryption)
- AES-128-CBC (non-compliant)
- AES-128-ECB (non-compliant)
- SHA-1 (non-compliant)
- HMAC-SHA-1 (non-compliant)
- SP800-135 TLS v1.0 KDF (non-compliant)

## 9. PORTS AND INTERFACES

The following table maps the logical interfaces to the physical ports:

Logical Interface	Physical Ports
Data Input	Ethernet, Audio, LVDS Video Port (latent – reserved for future use)
Data Output	Ethernet, Audio, Aurora Video Port
Control Input	Ethernet, Projector I/O, PCIE, LPC (latent – reserved for future use), Reset, Power Good
Status Output	Ethernet, Projector I/O, PCIE, LPC (latent – reserved for future use), LEDs
Power	Power

 Table 4 Ports and Interfaces

# **10. AUTHENTICATION**

The Christie F-IMB shall support the following distinct operator roles: Crypto Officer and User. The Christie F-IMB does not support a Maintenance role. The cryptographic module shall enforce the separation of roles using identity-based operator identification.

Role	Type of Authentication	Authentication Data
Crypto Officer	Identity-based operator authentication	RSA Digital Signature Verification
User	Identity-based operator authentication	RSA Digital Signature Verification

Table 5 Roles and Required Identification and Authentication

Authentication Mechanism	Strength of Mechanism
RSA Digital Signature Verification	The authentication is based on RSA 2048 which provides an equivalent encryption strength of 112 bits. The probability that a random attempt will succeed or a false acceptance will occur is $1/2^{112}$ which is less than $1/1,000,000$ .
	There is a 1 second retry delay after each attempt which limits the number of attempts that can be launched per minute. The probability that a random attempt will successfully authenticate to the module within one minute is $60/2^{112}$ which is less than $1/100,000$ .

Table 6 Strength of Authentication Mechanism

### **11. ROLES AND SERVICES**

#### **11.1 CRYPTO OFFICER SERVICES**

Table 7 summarizes the services that are available to the Crypto Officer role.

Services	Description	<b>Public Key</b> (s)	Type(s) of Access
Upgrade	Update the firmware via RSA signature verification	Christie Root CA Key, Certificate Chain, Christie Firmware Update Key	Read

Table 7 Crypto Officer Services

#### 11.2 USER SERVICES

Table 8 summarizes the services that are available to the User role.

Services	Description	<b>Public Key</b> (s)	Type(s) of Access
Upgrade	Update the firmware via RSA signature verification	Christie Root CA Key, Certificate Chain, Christie Firmware Update Key	Read

Table 8 User Services

#### **11.3 UNAUTHENTICATED SERVICES**

Table 9 summarizes the unauthenticated services that are available.

Services	Description	Public Key(s)	Type(s) of Access
Power On Self-Tests	Self-tests performed at Power On	N/A	N/A
Status	Status Output	N/A	N/A

 Table 9 Unauthenticated Services

#### **11.4 NON-APPROVED SERVICES**

The following services are supported only in the non-Appro	ved mode of operation:
--	------------------------

Roles	Services	Description	Non-Approved
			Algorithms
Crypto Officer/ User	Projector Status	Monitor Projector status	TI-ECDH
Crypto Officer/ User	Zeroization	Zeroizes keys used in the non-Approved mode of Operation	N/A
Crypto Officer/	System Management	System Management	ANSI X9.31 DRNG
User		functions for the module	NDRNG
			MD5
			RSA 2048 (non-compliant)
			AES-128-CBC (non-compliant)
			HMAC-SHA-1 (non-compliant)
			SHA-1 (non-compliant)
			SP800-135 TLS v1.0 KDF (non- Compliant)
Crypto Officer/	-	Authenticate Digital Cinema	ANSI X9.31 DRNG
User			NDRNG
			MD5
			RSA 2048 (non-compliant)
			AES-128-CBC (non-compliant)
			HMAC-SHA-1 (non-compliant)
			SHA-1 (non-compliant)
			SP800-135 TLS v1.0 KDF (non- Compliant)
Crypto Officer/	KDM Management	Service for managing	MD5
User		KDM information	HMAC-SHA-1 (non-compliant)
			SHA-1 (non-compliant)
			SP800-135 TLS v1.0 KDF (non-

			Compliant) RSA 2048 (non-compliant) AES-128-CBC (non-compliant) AES-128-ECB (non-compliant) ANSI X9.31 DRNG FIPS 186-2 DRNG NDRNG
Crypto Officer/ User	CPL Management	Service for managing CPL information	ANSI X9.31 DRNG NDRNG MD5 RSA 2048 (non-compliant) AES-128-CBC (non-compliant) HMAC-SHA-1 (non-compliant) SHA-1 (non-compliant) SP800-135 TLS v1.0 KDF (non- Compliant)
Crypto Officer/ User	Encrypted Playback	Service for decrypting encrypted content	ANSI X9.31 DRNG NDRNG MD5 RSA 2048 (non-compliant) AES-128-CBC (non-compliant) HMAC-SHA-1 (non-compliant) SHA-1 (non-compliant) SP800-135 TLS v1.0 KDF (non- Compliant)
Crypto Officer/ User	Log Management	Service for retrieving log data	ANSI X9.31 DRNG NDRNG MD5 RSA 2048 (non-compliant) AES-128-CBC (non-compliant)

			HMAC-SHA-1 (non-compliant)
			SHA-1 (non-compliant)
			SP800-135 TLS v1.0 KDF (non- Compliant)
Crypto Officer/	Suite Management	Initiate, monitor and	ANSI X9.31 DRNG
User		manage projector suite	NDRNG
			MD5
			RSA 2048 (non-compliant)
			AES-128-CBC (non-compliant)
			HMAC-SHA-1 (non-compliant)
			SHA-1 (non-compliant)
			SP800-135 TLS v1.0 KDF (non- Compliant)
Crypto Officer/	Marriage Verification	Verify projector marriage	ANSI X9.31 DRNG
User			NDRNG
			MD5
			RSA 2048 (non-compliant)
			AES-128-CBC (non-compliant)
			HMAC-SHA-1 (non-compliant)
			SHA-1 (non-compliant)
			SP800-135 TLS v1.0 KDF (non- Compliant)

Table 10 Non-Approved Services

## 12. CRITICAL SECURITY PARMETERS & PUBLIC KEYS

#### **12.1 CRITICAL SECURITY PARAMETERS (CSPS)**

The module does not contain secret, private keys and/or CSPs in the Approved mode of operation.

#### 12.2 PUBLIC KEYS

#	Name	Description
1.	Christie Root CA Key	RSA 2048 – Christie Root CA key
2.	Certificate Chain	RSA 2048 – Christie Certificate Chain
2	Christia Eirmanana Undata Kay	DSA 2049 Christia firmanara narification hav
3.	Christie Firmware Update Key	RSA 2048 – Christie firmware verification key
		bla 11 Public Kays

Table 11 Public Keys

# **13. PHYSICAL SECURITY**

Security Policy

The Christie F-IMB is a multi-chip embedded cryptographic module which is composed of production-grade components.

The physical security mechanisms of the module includes a hard, opaque and tamper-evident metal enclosure that is monitored 24/7 by battery backed-up tamper detection and response mechanisms. Any attempt to remove the metal enclosure results in instantaneous active zeroization. Zeroization also occurs if the battery becomes discharged. The module includes tamper-evident labels covering the screws that secure the metal enclosure to the module; said tamper-evident labels are installed as part of the manufacturing process and shall not be removed (i.e. maintenance role is not supported, maintenance interface is not supported).

The tamper-evident metal enclosure and the tamper-evident labels shall be periodically inspected to ensure the physical security of the module is maintained.

All components which lie outside the metal enclosure are not security relevant and are excluded from the FIPS 140-2 requirements. The excluded components are the non-security relevant data input and data output, passive components (capacitors, resistors, inductors), voltage regulators, traces and signals routed to these components, the PCB lying outside the metal enclosure, connectors and the faceplate.

Note: The module hardness testing was only performed at a single temperature and no assurance is provided for Level 3 hardness conformance at any other temperature.

Physical Security Mechanism	Recommended Frequency of Inspection/Test	Inspection/Test Guidance Details
Metal enclosure	Upon receipt of module and as often as feasible.	Visually inspect metal enclosure for scratches, gouges, deformation and other signs of visible signs of tamper.
Tamper Responsive Switches	N/A	N/A
Tamper Evident Seals	Upon receipt of module and as often as feasible.	Visually inspect the tamper evident seals for scratches, gouges, deformation or other physical signs of tampering.

 Table 12 Inspection/Testing of Physical Security Mechanisms

If any tampering of the module is observed or suspected, remove the module from service and return it to Christie Digital.

# **14. OPERATIONAL ENVIRONMENT**

The Christie F-IMB operates in a limited operational environment that only allows the loading of trusted and validated firmware binary images through an authenticated service. Firmware binary images are signed by an RSA key which is part of the Christie certificate chain. The RSA signature verification algorithm has been validated (RSA Cert. #1062).

### 15. SELF-TESTS

The module performs the following self-tests:

- Power Up Self-Tests
  - Cryptographic algorithm tests:
    - SHA-256 KAT
    - RSA 2048 Signature Verification KAT
  - o Firmware Integrity Test EDC that meets requirements of AS09.24
  - o Critical Functions Tests: N/A
- Conditional Self-Tests
  - o Firmware Load Test (RSA signature verification RSA 2048 with SHA-256)

### **16. MITIGATION OF OTHER ATTACKS**

The cryptographic module does not mitigate any specific attacks beyond the scope of FIPS 140-2.

<b>Other Attacks</b>	Mitigation Mechanism	Specific Limitations
N/A	N/A	N/A

Table 13 Mitigation of Other Attacks

# **17. SECURITY RULES**

The following specifies the security rules under which the cryptographic module shall operate:

- The module does not support a bypass capability or a maintenance interface.
- The module supports concurrent operators. However, the module does not support more than one operator per role. The operators may not switch roles without re-authenticating.
- The operator must re-authenticate on each power-up event.
- The module inhibits data output during an error state and during the power-up self-tests.
- The module shall enforce identity-based authentication.
- The module does not provide feedback of authentication data.
- An error state may be cleared by power-cycling the module.
- Failure of Power Up Self-Tests, described in Section 15, will result in a "Red" FIPS LED Status. The module will enter the error state; all cryptographic operations are inhibited.
- Failure of conditional Self-Tests, described in Section 15, will result in a "soft" error. The error is indicated via the Status service as follows:

[ERR ][16384] [SM UPGRADE] Signature verification failed. [ERR ][16384] [SM UPGRADE] Upgrade package integrity check failed.

- \
- The module provides logical separation between all the data input, control input, data output and status output interfaces.
- The module protects all public keys from unauthorized modification and unauthorized substitution.
- The module does not support manual key entry. A manual key entry test is not implemented.
- The module does not support split-knowledge processes.
- The operator may perform on-demand power-on self-test by recycling power to the module.
- The status output does not contain CSPs or sensitive data that if misused could lead to a compromise of the module.

# **18. ACRONYMS**

Acronym	Definition
AES	Advanced Encryption Standard
CSP	Critical Security Parameter
DAS	Direct Attached Storage
DCI	Digital Cinema Initiatives, LLC
DCP	Digital Cinema Package
DRNG	Deterministic Random Number Generator
EMC	Electromagnetic Compatibility
EMI	Electromagnetic Interference
FCC	Federal Communications Commission
FIPS	Federal Information Processing Standards
FPGA	Field Programmable Gate Array
HMAC	Hashed Message Authentication Code
IMB	Image Media Block
КАТ	Known Answer Test
KDM	Key Delivery Message – as per SMPTE 430-1
MAC	Media Access Control
NAS	Network Attached Storage
RSA	Rivest-Shamir-Adleman
SHA	Secure Hash Algorithm
TI	Texas Instruments Incorporated
TI ECDH	Considered as non-security relevant data obfuscation (plaintext) and only used to interoperate with legacy equipment
TLS	Transport Layer Security

## **19. APPENDIX A: CRITICAL SECURITY PARAMETERS**

The module does not contain secret, private keys and CSPs in the Approved mode of operation.

# 20. APPENDIX B: PUBLIC KEYS

The module supports the following public keys:

1. Christie Root CA Key

Description: digitally signed and thus authorizes other public keys to be used by the module for a defined purpose

Type: RSA 2048 Generation: N/A - Installed into the module within the secure factory during manufacturing Storage: Stored in Flash in self-signed certificate; RAM Entry: N/A - Installed into the module within the secure factory during manufacturing Output: In X.509 certificate upon request Establishment: N/A Key-to-entity: via memory location and CRC-16

2. Certificate Chain

Description: digitally verify public keys Type: RSA 2048 Generation: N/A - Installed into the module within the secure factory during manufacturing Storage: Stored in Flash in certificate signed by Christie Root CA Key; RAM Establishment: N/A Entry: N/A - Installed into the module within the secure factory during manufacturing Output: In X.509 certificate upon request Key-to-entity: via memory location and CRC-16 3. Christie Firmware Update Key

Description: Used to securely update the firmware via RSA signature verification via the Upgrade service.

Type: RSA 2048

Generation: N/A - generated outside of the crypto boundary by Christie

Storage: RAM

Establishment: N/A

Entry: Entered into the module via a certificate signed by the Certificate Chain

Output: In X.509 certificate upon request

Key-to-entity: via memory location and CRC