

# MultiApp V31 Platform FIPS 140-2 Cryptographic Module Non-Proprietary Security Policy



# FIPS 140-2 Cryptographic Module Non-Proprietary Security Policy

# **Table of Contents**

| Refer | ences  | 4 |
|-------|--|---|
| Acron | yms and definitions                                      | 5 |
| 1.    | Introduction   | 6 |
| 1.1   | Cryptographic Module Ports and Interfaces                |   |
| 1.1.1 | Hardware and Physical Cryptographic Boundary             |   |
| 1.1.2 | Physical Port - Contact mode                             |   |
| 1.1.3 | Physical Port – Contactless mode                         |   |
| 1.2   | Firmware and Logical Cryptographic Boundary              |   |
| 1.3   | Versions and mode of operation                           |   |
| 1.4   | Critical Security Parameters                             |   |
| 1.5   | Public Keys  |   |
| 2.    | Roles, authentication and services                       |   |
| 2.1   | Secure Channel Protocol Authentication Method            |   |
| 2.2   | Demonstration applet Authentication Method               |   |
| 2.3   | Services   |   |
| 3.    | Self-test  |   |
| 3.1   | Power-on self-test                                       |   |
| 3.2   | Conditional self-tests                                   |   |
| 4.    | Physical security policy                                 |   |
| 5.    | Operational Environment                                  |   |
| 6.    | Electromagnetic interference and compatibility (EMI/EMC) |   |
| 7.    | Mitigation of other attacks policy                       |   |
| 8.    | Security Rules and Guidance                              |   |

| Ref: D1314918_MultiApp_V31_FIPS_SP   | Rev: 1.12 | July 2016 | Page 2/22 |  |
|--|-----------|-----------|-----------|--|
| © Copyright Gemalto 2016. May be reproduced only in its entirety [without revision]. |           |           |           |  |



FIPS 140-2 Cryptographic Module Non-Proprietary Security Policy

## **Table of Tables**

| Table 1 – References    5   |
|---|
| Table 2 – Acronyms and Definitions    5                               |
| Table 3 – Security Level of Security Requirements    6                |
| Table 4 - Contact plate pin list – Contact mode    8                  |
| Table 5 - Voltage and frequency ranges       9                        |
| Table 6 - Contact plate pin list – Contactless mode    10             |
| Table 7 - Voltage and frequency ranges    11                          |
| Table 8 – FIPS Approved Cryptographic Functions         14            |
| Table 9 – FIPS Non-Approved But Allowed Cryptographic Functions    15 |
| Table 10 -Critical Security Parameters    16                          |
| Table 11 – Public Keys    17  |
| Table 12 - Roles supported by the Module    18                        |
| Table 13 - Unauthenticated Services    19                             |
| Table 14 – Authenticated Services    19                               |
| Table 15 – CSP Access by Service    20                                |
| Table 16 – Power-On Self-Test    21                                   |
| Table 16 – Powel-Off Self-Test  |

# Table of Figures

| Figure 1 - Physical form and Cryptographic Boundary (P60D080/P60D144) | . 7 |
|---|-----|
| Figure 2 - Contact plate example – Contact physical interface         | . 8 |
| Figure 3 - Contact plate example - Contactless antenna contacts       | 10  |
| Figure 4 - Dual mode example – World Combi module                     | 11  |
| Figure 5 - Module Block Diagram                                       | 12  |

|  | Ref: D1314918_MultiApp_V31_FIPS_SP | Rev: 1.12 | July 2016 | Page 3/22 |
|--|------------------------------------|-----------|-----------|-----------|
| © Copyright Gemalto 2016. May be reproduced only in its entirety [without revision]. |                                    |           |           |           |



# FIPS 140-2 Cryptographic Module Non-Proprietary Security Policy

### References

| Acronym          | Full Specification Name  |
|------------------|--|
| [FIPS140-2]      | NIST, Security Requirements for Cryptographic Modules, May 25, 2001  |
| [GlobalPlatform] | GlobalPlatform Consortium: GlobalPlatform Card Specification 2.1.1, March 2003,<br>http://www.globalplatform.org<br>GlobalPlatform Consortium: GlobalPlatform Card Specification 2.1.1 Amendment A, March 2004<br>GlobalPlatform Consortium: GlobalPlatform Card Specification 2.2 Amendment D, Sept 2009  |
| [ISO 7816]       | ISO/IEC 7816-1:1998 Identification cards Integrated circuit(s) cards with contacts Part 1:<br>Physical characteristics<br>ISO/IEC 7816-2:2007 Identification cards Integrated circuit cards Part 2: Cards with<br>contacts Dimensions and location of the contacts<br>ISO/IEC 7816-3:2006 Identification cards Integrated circuit cards Part 3: Cards with<br>contacts Electrical interface and transmission protocols<br>ISO/IEC 7816-4:2005 Identification cards Integrated circuit cards Part 4: Organization,<br>security and commands for interchange |
| [ISO 14443]      | Identification cards – Contactless integrated circuit cards – Proximity cards<br>ISO/IEC 14443-1:2008 Part 1: Physical characteristics<br>ISO/IEC 14443-2:2010 Part 2: Radio frequency power and signal interface<br>ISO/IEC 14443-3:2011 Part 3: Initialization and anticollision<br>ISO/IEC 14443-4:2008 Part 4: Transmission protocol   |
| [JavaCard]       | Java Card 2.2.2 Runtime Environment (JCRE) Specification<br>Java Card 2.2.2 Virtual Machine (JCVM) Specification<br>Java Card 2.2.2 Application Programming Interface<br>Java Card 3.0.1 Application Programming Interface [only for algos ECDSA, SHA2]<br>Published by Sun Microsystems, March 2006   |
| [SP800-131A]     | Transitions: Recommendation for Transitioning the Use of Cryptographic Algorithms and Key Lengths, January 2011  |
| [SP 800-90]      | NIST Special Publication 800-90, Recommendation for the Random Number Generation Using<br>Deterministic Random Bit Generators (Revised), March 2007  |
| [SP 800-67]      | NIST Special Publication 800-67, <i>Recommendation for the Triple Data Encryption Algorithm</i> (TDES) Block Cipher, version 1.2, July 2011  |
| [FIPS113]        | NIST, Computer Data Authentication, FIPS Publication 113, 30 May 1985.   |
| [FIPS 197]       | NIST, Advanced Encryption Standard (AES), FIPS Publication 197, November 26, 2001.   |
| [PKCS#1]         | PKCS #1 v2.1: RSA Cryptography Standard, RSA Laboratories, June 14, 2002   |
| [FIPS 186-4]     | NIST, Digital Signature Standard (DSS), FIPS Publication 186-4, July, 2013   |
| [SP 800-56A]     | NIST Special Publication 800-56A, <i>Recommendation for Pair-Wise Key Establishment Schemes</i> Using Discrete Logarithm Cryptography, March 2007  |
| [FIPS 180-3]     | NIST, Secure Hash Standard, FIPS Publication 180-3, October 2008   |

| Ref: D1314918_MultiApp_V31_FIPS_SP   | Rev: 1.12 | July 2016 | Page 4/22 |  |  |
|--|-----------|-----------|-----------|--|--|
| © Occurring to October 2010 March a second device in the extinct of both and the initial |           |           |           |  |  |



# FIPS 140-2 Cryptographic Module Non-Proprietary Security Policy

| Acronym      | Full Specification Name  |  |
|--------------|--|--|
| [AESKeyWrap] | NIST, AES Key Wrap Specification, 16 November 2001. This document defines symmetric key wrapping, Use of 2-Key TDES in lieu of AES is described in [IG] D.2. |  |
| [IG]         | NIST, Implementation Guidance for FIPS PUB 140-2 and the Cryptographic Module Validation<br>Program, last updated 29 June 2012.                              |  |

### Table 1 – References

### **Acronyms and Definitions**

| Acronym | Definition  |
|---------|---|
| API     | Application Programming Interface                 |
| СМ      | Card Manager, see [GlobalPlatform]                |
| CSP     | Critical Security Parameter                       |
| DAP     | Data Authentication Pattern, see [GlobalPlatform] |
| DPA     | Differential Power Analysis                       |
| GP      | Global Platform                                   |
| HID     | Human Interface Device (Microsoftism)             |
| IC      | Integrated Circuit                                |
| ISD     | Issuer Security Domain, see [GlobalPlatform]      |
| КАТ     | Known Answer Test                                 |
| OP      | Open Platform (predecessor to Global Platform)    |
| РСТ     | Pairwise Consistency Test                         |
| PKI     | Public Key Infrastructure                         |
| SCP     | Secure Channel Protocol, see [GlobalPlatform]     |
| SPA     | Simple Power Analysis                             |

### Table 2 – Acronyms and Definitions

| Ref: D1314918_MultiApp_V31_FIPS_SP   | Rev: 1.12 | July 2016 | Page 5/22 |  |
|--|-----------|-----------|-----------|--|
| © Copyright Gemalto 2016. May be reproduced only in its entirety [without revision]. |           |           |           |  |



### FIPS 140-2 Cryptographic Module Non-Proprietary Security Policy

### 1. Introduction

This document defines the Security Policy for the Gemalto MultiApp V31 cryptographic module, herein denoted the *Module*. The *Module*, validated to FIPS 140-2 overall Level 3, is a single-chip "contact-only", "contactless-only" or "dual" module (P60D080/P60D144) implementing the Global Platform operational environment, with Card Manager and a Demonstration Applet.

The Demonstration Applet is available only to demonstrate the complete cryptographic capabilities of the Module for FIPS 140-2 validation, and is not intended for general use. The term *platform* herein is used to describe the chip and operational environment, not inclusive of the Demonstration Applet.

The *Module* is a limited operational environment under the FIPS 140-2 definitions. The *Module* includes a firmware load function to support necessary updates. New firmware versions within the scope of this validation must be validated through the FIPS 140-2 CMVP. Any other firmware loaded into this module is out of the scope of this validation and requires a separate FIPS 140-2 validation.

The FIPS 140-2 security levels for the *Module* are as follows:

| Security Requirement                      | Security Level |
|---|----------------|
| Cryptographic Module Specification        | 3              |
| Cryptographic Module Ports and Interfaces | 3              |
| Roles, Services, and Authentication       | 3              |
| Finite State Model                        | 3              |
| Physical Security                         | 3              |
| Operational Environment                   | N/A            |
| Cryptographic Key Management              | 3              |
| EMI/EMC                                   | 3              |
| Self-Tests                                | 3              |
| Design Assurance                          | 3              |
| Mitigation of Other Attacks               | 3              |

Table 3 – Security Level of Security Requirements

| Ref: D1314918_MultiApp_V31_FIPS_SP   | Rev: 1.12 | July 2016 | Page 6/22 |  |
|--|-----------|-----------|-----------|--|
| © Copyright Gemalto 2016 May be reproduced only in its entirety [without revision] |           |           |           |  |



# FIPS 140-2 Cryptographic Module Non-Proprietary Security Policy

#### 1.1 Cryptographic Module Ports and Interfaces

### 1.1.1 Hardware and Physical Cryptographic Boundary

The *Module* is designed to be generally embedded into plastic card body, passport, USB key, secure element etc., with a contact plate connection and/or RF antenna. The physical form of the *Module* is depicted in Figure 1 (to scale). The red outline depicts the physical cryptographic boundary, representing the surface of the chip and the bond pads. The cross-hatching indicates the presence of the hard opaque outer layer shielding. In production use, the *Module* is wire-bonded to a frame connected to a contact plate (pads CLK, RST, VDD, I/O and VSS) and/or to an RF antenna (pads LA and LB), enclosed in epoxy and mounted in a card body. The *Module* relies on [ISO 7816] and/or [ISO 14443] card readers as input/output devices.




Figure 1 - Physical form and Cryptographic Boundary (P60D080/P60D144)

| Ref: D1314918_MultiApp_V31_FIPS_SP | Rev: 1.12                          | July 2016          | Page 7/22 |
|------------------------------------|------------------------------------|--------------------|-----------|
| © Copyright Gemalto 2016. May be   | reproduced only in its entirety [w | vithout revision]. |           |

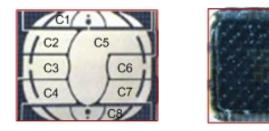


FIPS 140-2 Cryptographic Module Non-Proprietary Security Policy

1.1.2 Physical Port - Contact mode

1.1.2.1 PIN assignments and Contact Dimensions:

The Module follows the standards [ISO 7816] part 1 and part 2.



Top (contact plate)

Bottom (epoxy)

Figure 2 - Contact plate example – Contact physical interface

| Contact No. | Description          | Logical interface type                    |
|-------------|----------------------|---|
| C1          | VCC (supply voltage) | Power                                     |
| C2          | RST (Reset signal)   | Control in                                |
| C3          | CLK (Clock signal)   | Control in                                |
| C4          | Not connected        | N/A                                       |
| C5          | GND (Ground)         | N/A                                       |
| C6          | Not connected        | N/A                                       |
| C7          | 1/0                  | Data in, data out, control in, status out |
| C8          | Not connected        | N/A                                       |

### Table 4 - Contact plate pin list – Contact mode

| Ref: D1314918_MultiApp_V31_FIPS_SP | Rev: 1.12                          | July 2016          | Page 8/22 |
|------------------------------------|------------------------------------|--------------------|-----------|
| © Copyright Gemalto 2016. May be   | reproduced only in its entirety [w | vithout revision]. |           |



# FIPS 140-2 Cryptographic Module Non-Proprietary Security Policy

### 1.1.2.2 Conditions of Use

The electrical signals and transmission protocols follow the [ISO 7816] part 3. The conditions of use are the following:

| Conditions | Range         |
|------------|---------------|
| Voltage    | 3 V and 5.5 V |
| Frequency  | 1MHz to 10MHz |

Table 5 - Voltage and frequency ranges

| Ref: D1314918_MultiApp_V31_FIPS_SP | Rev: 1.12                          | July 2016          | Page 9/22 |
|------------------------------------|------------------------------------|--------------------|-----------|
| © Copyright Gemalto 2016. May be   | reproduced only in its entirety [w | vithout revision]. |           |



# FIPS 140-2 Cryptographic Module Non-Proprietary Security Policy

### 1.1.3 Physical Port – Contactless mode

### 1.1.3.1 Contacts Assignments

In the contactless mode the *Module* follows the standard [ISO 14443] part 1 and only uses two connections that are physically different and distinct from the connections used in the contact mode. Those electrical connections, LA and LB, are placed on the module backside and are used to connect an external **antenna loop that is not within the cryptographic boundaries of the module**.

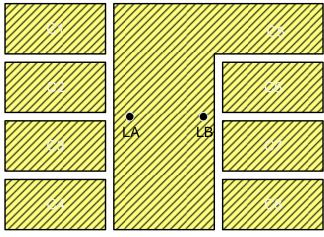


Figure 3 - Contact plate example - Contactless antenna contacts

| Contact No. | Description                  | Logical interface type  |
|-------------|------------------------------|---|
| LA          | LA (Antenna coil connection) | Power IN, Data in, Data out, Control IN, Status out 'FIPS' interfaces |
| LB          | LB (Antenna coil connection) | Power IN, Data in, Data out, Control IN, Status out 'FIPS' interfaces |

#### Table 6 - Contact plate pin list - Contactless mode

| Ref: D1314918_MultiApp_V31_FIPS_SP | Rev: 1.12                          | July 2016          | Page 10/22 |
|------------------------------------|------------------------------------|--------------------|------------|
| © Copyright Gemalto 2016. May be   | reproduced only in its entirety [w | vithout revision]. |            |



# FIPS 140-2 Cryptographic Module Non-Proprietary Security Policy

#### 1.1.3.2 Condition of uses

The radio frequencies and transmission protocols follow the [ISO 14443] parts 2, 4 and 4. The conditions of use are the following:

| Conditions         | Range   |
|--------------------|---|
| Supported bit rate | 106 Kbits/s, 212 Kbits/s, 424 Kbits/s, 848<br>Kbits/s |
| Operating field    | Between 1.5 A/m and 7.5 A/m rms                       |
| Frequency          | 13.56 MHz +- 7kHz                                     |

 Table 7 - Voltage and frequency ranges

### 1.1.3.3 Pictures - Dual Mode

In Dual mode the properties of both Contact mode and Contactless mode apply. The dual mode module has contact points for both types of signals.

| World Combi Thermal black resin process, contact and contactless technology |  |
|---|--|
|   |  |
| Module design and thermal black resin technology                            |  |

#### Figure 4 - Dual mode example – World Combi module

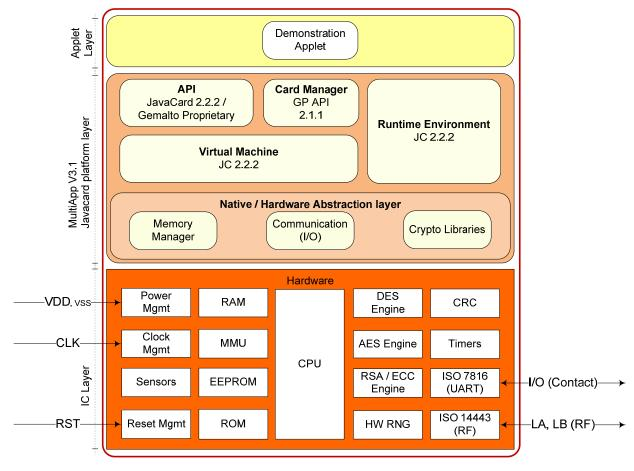
| Ref: D1314918_MultiApp_V31_FIPS_SP | Rev: 1.12                          | July 2016          | Page 11/22 |
|------------------------------------|------------------------------------|--------------------|------------|
| © Copyright Gemalto 2016. May be   | reproduced only in its entirety [w | vithout revision]. |            |



# FIPS 140-2 Cryptographic Module Non-Proprietary Security Policy

### 1.2 Firmware and Logical Cryptographic Boundary

Figure 5 depicts the Module operational environment and applets.



#### Figure 5 - Module Block Diagram

The JavaCard API is an internal interface, available to applets. Only applet services are available at the card edge (the interfaces that cross the cryptographic boundary). The *Cryptography Libraries* implement the algorithms listed in Section 2. The Javacard Runtime Environment implements the dispatcher, registry, loader, and logical channel functionalities. The Virtual Machine implements the byte code interpreter, firewall, exception management and byte code optimizer functionalities.

The *Card Manager* is the card administration entity, allowing authorized users to manage the card content, keys, and life cycle states. The Card Manager behaves similarly to an applet, but is properly represented as a constituent of the platform. The *Memory Manager* implements functions such as memory access, allocation, deletion and garbage collection.

The *Communication* handler implements the ISO 7816 and ISO 14443 communications protocols in contactless mode and dual mode.

Section 3 describes applet functionality in greater detail.

| Ref: D1314918_MultiApp_V31_FIPS_SP | Rev: 1.12 | July 2016 | Page 12/22 |
|------------------------------------|-----------|-----------|------------|
|                                    |           |           |            |



### FIPS 140-2 Cryptographic Module Non-Proprietary Security Policy

#### 1.3 Versions and Mode of Operation

Hardware: NXP P60D080P VC (MPH132) NXP P60D144P VA (MPH149) Firmware: MultiApp V31 patch 1.4, Demonstration Applet version V1.3

The Module implements only an Approved mode of operation, as delivered from the manufacturing environment. The explicit indicator of FIPS mode is available using the *Module Information* service (specifically, the GET DATA command with tag 0103). The *Module* responds with a multi-byte data set; the most significant bit of the 5<sup>th</sup> byte set to 1 is the explicit indicator of the FIPS approved mode.

Specifically, the first six bytes will be:

#### FOR MPH132

B0 85 47 43 81 32 (represented in hexadecimal with the 5<sup>th</sup> byte shown in bold red font) Where the 5<sup>th</sup> byte is 1000 0001 (represented in binary, with FIPS Approved mode indicator in bold red font).

#### FOR MPH149

B0 85 49 45 81 32 (represented in hexadecimal with the 5<sup>th</sup> byte shown in bold red font)

Where the 5<sup>th</sup> byte is 1000 0001 (represented in binary, with FIPS Approved mode indicator in bold red font).

| Ref: D1314918_MultiApp_V31_FIPS_SP | Rev: 1.12                          | July 2016          | Page 13/22 |
|------------------------------------|------------------------------------|--------------------|------------|
| © Copyright Gemalto 2016. May be   | reproduced only in its entirety [w | vithout revision]. |            |



# FIPS 140-2 Cryptographic Module Non-Proprietary Security Policy

Cryptographic functionality

• The Module operating system implements the *FIPS Approved and Non- Approved but Allowed* cryptographic function listed in Table 8 and Table 9 below :

| Algorithm         | Description  | Cert # |
|-------------------|--|--------|
| DRBG              | [SP 800-90] Deterministic Random Bits Generator (CTR-D RBG based on AES)   | 900    |
| Triple DES        | [SP 800-67] Triple Data Encryption Algorithm. The Module supports the 3-Key options; CBC and ECB modes. Note that the Module does not support a mechanism that would allow collection of plaintext / ciphertext pairs aside from authentication, limited in use by a counter.  | 1984   |
| Triple DES<br>MAC | [FIPS 113] Triple DES Message Authentication Code. Vendor affirmed, based on validated Triple DES.   | 1984   |
| AES               | [FIPS 197] Advanced Encryption Standard algorithm. The Module supports 128-, 192- and 256-<br>bit key lengths with ECB and CBC modes.  | 3543   |
| AES CMAC          | [SP 800-38D] The Module supports 128-, 192- and 256-bit key lengths.   | 3543   |
| KDF AES<br>CMAC   | [SP 800-108] The Module supports 128-, 192- and 256-bit key lengths  | 85     |
| RSA               | <ul> <li>[FIPS 186-2] [PKCS#1] RSA algorithms.</li> <li>Signature verification using 4096-bit key (any SHA size).</li> <li>[FIPS 186-4] [PKCS#1] RSA algorithms <ul> <li>Key pair generation using 2048-bit keys</li> <li>Signature generation using 2048-bit keys using with SHA-2</li> <li>Signature verification using 1024, 2048-bit and 3072-bit keys (any SHA size)</li> </ul> </li> </ul> | 1822   |
| RSA CRT           | <ul> <li>[FIPS 186-2] [PKCS#1] RSA CRT algorithm.</li> <li>Signature verification using 4096-bit key with SHA-2.</li> <li>[FIPS 186-4] [PKCS#1] RSA CRT algorithm.</li> <li>Key pair generation using 2048-bit keys;</li> <li>Signature generation using 2048-and 3072-bit keys with SHA-2;</li> <li>Signature verification using 1024-, 2048-and 3072-bit keys (any SHA size).</li> </ul>       | 1823   |
| ECDSA             | <ul> <li>[FIPS 186-4] Elliptic Curve Digital Signature Algorithm using the NIST defined curves</li> <li>Key pair generation: P-224, P-256, P-384 and P-521 curves</li> <li>Signature generation: P-224, P-256, P-384 and P-521 curves with SHA-2</li> <li>Signature verification: P-192, P-224, P-256, P-384 and P-521 curves (any SHA size).</li> </ul>   | 721    |
| CVL (ECC<br>CDH)  | [SP 800-56A] The Section 5.7.1.2 ECC CDH Primitive using the NIST defined curves: P-224, P-256, P-384 and P-521.   | 597    |
| SHA-1<br>SHA-2    | [FIPS 180-4] Secure Hash Standard compliant one-way (hash) algorithms. The Module supports the SHA-1 (160 bits), SHA-2 (224- bit, 256-bit, 384-bit, 512-bit) variants.   | 2921   |

#### Table 8 – FIPS Approved Cryptographic Functions

| Ref: D1314918_MultiApp_V31_FIPS_SP   | Rev: 1.12 | July 2016 | Page 14/22 |  |  |  |
|--|-----------|-----------|------------|--|--|--|
| © Copyright Gemalto 2016. May be reproduced only in its entirety [without revision]. |           |           |            |  |  |  |



# FIPS 140-2 Cryptographic Module Non-Proprietary Security Policy

| Algorithm                       | Description   |
|---------------------------------|---|
| EC Diffie-Hellman key agreement | Non SP 800-56A compliant - NIST defined P-224, P-256, P-384 and P-521 curves; provides between 112 and 256 bits of security |
| Triple-DES key wrap             | 3-key Triple-DES key wrapping ; provides 112 bits of security   |
| AES key wrap                    | AES key wrapping using 128, 192, or 256-bit keys : provides between 128 and 256 bits of security                            |

Table 9 – FIPS Non-Approved But Allowed Cryptographic Functions

| Ref: D1314918_MultiApp_V31_FIPS_SP |  | Rev: 1.12 | July 2016 | Page 15/22 |  |  |
|------------------------------------|--|-----------|-----------|------------|--|--|
|                                    | © Copyright Gemalto 2016. May be reproduced only in its entirety [without revision]. |           |           |            |  |  |



# FIPS 140-2 Cryptographic Module Non-Proprietary Security Policy

#### 1.4 Critical Security Parameters

All CSPs used by the Module are described in this section. All usage of these CSPs by the Module are described in the services detailed in Section 4. In the tables below, the OS prefix denotes operating system, the SD prefix denotes the Global Platform Security Domain, the DAP prefix denotes the Global Platform Data Authentication Protocol, and the DEM prefix denotes a Demonstration Applet CSP.

| Кеу             | Description / Usage   |
|-----------------|---|
| OS-RNG-SEED-KEY | AES-128 random key generated by the card during startup is used as a seed key for the [SP800-90A] DRBG implementation.                    |
| OS-RNG-STATE    | 16-byte AES state V and 16-byte AES key used in the [SP800-90A] CTR DRBG implementation.  |
| OS-GLOBALPIN    | 6 to 16 byte Global PIN value. Character space is not restricted by the module.   |
| OS-MKDK         | AES-128/192/256 (SCP03) key used to encrypt OS-GLOBALPIN value  |
| SD-KENC         | AES-128/192/256 (SCP03) encryption master key used to derive SD-SENC  |
| SD-KMAC         | AES-128/192/256 (SCP03) Security Domain MAC master key, used derive SD-SMAC   |
| SD-KDEK         | AES-128/192/256 (SCP03) Security Domain Sensitive data decryption key.  |
| SD-SENC         | AES-128/192/256 (SCP03) Security Domain Session decryption key used to decrypt secure channel messages.                                   |
| SD-SMAC         | AES-128/192/256 (SCP03) Security Domain Session MAC key, used to verify secure channel message integrity.                                 |
| SD-SDEK         | AES-128/192/256 (SCP03) Session DEK key used by the CO role to decrypt CSPs.  |
| DAP-SYM         | AES-128/192/256 (SCP03) key optionally loaded in the field and used to verify the MAC of packages loaded into the Module.                 |
| DEM-EDK         | AES-128/192/256 or 3-Key TDES encryption / decryption key used by the Demonstration Applet <i>Symmetric Cipher</i> service.               |
| DEM-KAP-PRI     | P-224, P-256, P-384, P-521 ECDSA private key used by the Demonstration Applet<br><i>Key Agreement Primitives</i> service.                 |
| DEM-KGS-PRI     | 2048-bit RSA or P-224, P-256, P-384, P-521 ECDSA private key used by<br>Demonstration Applet <i>Generate Asymmetric Key Pair</i> service. |
| DEM-MAC         | AES-128/192/256 CMAC or 3-Key TDES key used by Demonstration Applet Message Authentication service.                                       |
| DEM-MK          | 3-Key Triple-DES master key used to encrypt or decrypt Demonstration Applet CSPs exported out of or imported into the Module.             |
| DEM-SGV-PRI     | 2048-, 3072-, 4096-bit RSA or P-224, P-256, P-384, P-521 ECDSA private key used by Demonstration Applet Asymmetric Signature service.     |

#### **Table 10 - Critical Security Parameters**

It is the responsibility of the applet to ensure that algorithms, modes, and key sizes Disallowed per NIST SP 800-131A are not used. The provided demonstration applet does enforce these restrictions.

| Ref: D1314918_MultiApp_V31_FIPS_SP | Rev: 1.12 | July 2016 | Page 16/22 |
|------------------------------------|-----------|-----------|------------|
|                                    |           |           |            |



# FIPS 140-2 Cryptographic Module Non-Proprietary Security Policy

### 1.5 Public Keys

| Кеу         | Description / Usage  |
|-------------|--|
| DEM-KAP-PUB | P-224, P-256, P-384, P-521 ECDSA public key used by the Demonstration Applet <i>Key Agreement Primitives</i> service.                              |
| DEM-KGS-PUB | 2048-bit RSA or P-224, P-256, P-384, P-521 ECDSA public key used by Demonstration Applet <i>Generate Asymmetric Key Pair</i> service.              |
| DEM-SGV-PUB | 1024-, 2048-, 3072-, 4096-bit RSA or P-192, P-224, P-256, P-384, P-521 ECDSA public key used by Demonstration Applet Asymmetric Signature service. |

Table 11 – Public Keys

| Ref: D1314918_MultiApp_V31_FIPS_SP   | Rev: 1.12 | July 2016 | Page 17/22 |  |  |  |
|--|-----------|-----------|------------|--|--|--|
| © Copyright Gemalto 2016. May be reproduced only in its entirety [without revision]. |           |           |            |  |  |  |



FIPS 140-2 Cryptographic Module Non-Proprietary Security Policy

### 2. Roles, Authentication and Services

The Module:

- Does not support a maintenance role.
- Clears previous authentications on power cycle.
- Supports Global Platform SCP logical channels, allowing concurrent operators in a limited fashion.

Authentication of each operator and their access to roles and services is as described below, independent of logical channel usage. Only one operator at a time is permitted on a channel.

Applet deselection (including Card Manager), card reset or power down terminates the current authentication; re-authentication is required after any of these events for access to authenticated services.

Authentication data is encrypted during entry (by SD-SDEK), is stored in plaintext and is only accessible by authenticated services.

Table 12 lists all operator roles supported by the Module.

| Role ID | Role Description   |
|---------|--|
| со      | Cryptographic Officer - Role that manages Module content and configuration , including issuance and management of Module data via the ISD authenticated as described in <i>Secure Channel Protocol Authentication</i> below. |
| User    | User - The user role for FIPS 140-2 validation purposes, authenticated as described in <i>Demonstration Applet Authentication</i> below  |

#### Table 12 - Roles supported by the Module

#### 2.1 Secure Channel Protocol Authentication Method

The Secure Channel Protocol authentication method is provided by the Secure Channel service. The SD-KENC and SD-KMAC keys are used to derive the SD-SENC and SD-SMAC keys, respectively. The SD-SENC key is used to create a cryptogram; the external entity participating in the mutual authentication also creates this cryptogram. Each participant compares the received cryptogram to the calculated cryptogram and if this succeeds, the two participants are mutually authenticated (the external entity is authenticated to the Module in the CO role).

The probability that a random attempt will succeed using this authentication method is:

• 1/2^128 = 2.9E-39 (for any of AES-128/192/256 SD-KENC/SD-SENC, assuming a 128-bit block)

The Module enforces a maximum of 255 failed SCP authentication attempts. The probability that a random attempt will succeed over a one minute interval is:

255/2^128 = 7.5E-37 (for any of AES-128/192/256 SD-KENC/SD-SENC, assuming a 128-bit block)

| Ref: D1314918_MultiApp_V31_FIPS_SP | Rev: 1.12 | July 2016 | Page 18/22 |  |
|------------------------------------|-----------|-----------|------------|--|
|                                    |           |           |            |  |



# FIPS 140-2 Cryptographic Module Non-Proprietary Security Policy

#### 2.2 Demonstration applet Authentication Method

This authentication method compares a PIN value sent to the Module over an encrypted channel to be stored OS-GLOBALPIN values; if the two values are equal, the operator is authenticated. This method is used in the Demonstration Applet services to authenticate to the User role.

The module enforces OS-GLOBALPIN string length of 6 bytes minimum (16 bytes maximum), allowing all characters, so the strength of this authentication method is as follows:

- The probability that a random attempt at authentication will succeed is 1/256^6.
- Based on a maximum count of 15 for consecutive failed service authentication attempts, the probability that a random attempt will succeed over a one minute period is 15/256^6.

#### 2.3 Services

All services implemented by the Module are listed in the tables below.

| Service      | Description   |
|--------------|---|
| Context      | Select an applet or manage logical channels.                                      |
| Module Info  | Read unprivileged data objects, e.g., module configuration or status information. |
| (Unauth)     |   |
| Module Reset | Power cycle or reset the Module. Includes Power-On Self-Test.                     |

#### Table 13 - Unauthenticated Services

| Service                   | Description   | СО | User |
|---------------------------|---|----|------|
| Lifecycle                 | Modify the card or applet life cycle status.                              | Х  |      |
| Manage Content            | Load and install application packages and associated keys and data.       | Х  |      |
| Module Info<br>(Auth)     | Read module configuration or status information (privileged data objects) | х  |      |
| Secure Channel            | Establish and use a secure communications channel.                        | Х  |      |
| Digital Signature         | Demonstrate RSA and ECDSA digital signature generation and verification.  |    | Х    |
| Generate Key Pair*        | Demonstrate RSA and ECDSA key generation                                  |    | Х    |
| Key Agreement             | Demonstrate Approved FFC and EC Diffie-Hellman key agreement.             |    | Х    |
| Message<br>Authentication | Demonstrate Triple-DES Mac and AES CMAC.                                  |    | Х    |
| Symmetric Cipher          | Demonstrate use of Triple-DES and AES for encryption and decryption.      |    | Х    |

#### Table 14 – Authenticated Services

| Ref: D1314918_MultiApp_V31_FIPS_SP | Rev: 1.12 | July 2016  | Page 19/22 |
|------------------------------------|-----------|------------|------------|
|                                    |           | 10 - 1 1-1 |            |



# FIPS 140-2 Cryptographic Module Non-Proprietary Security Policy

It is the responsibility of the applet to ensure that algorithms, modes, and key sizes Disallowed per NIST SP 800-131A are not used. The provided demonstration applet does enforce these restrictions.

| CSPs                        |                 |              |              |         |         |         |                |                |                |         |          |         |             |               |             |        |
|-----------------------------|-----------------|--------------|--------------|---------|---------|---------|----------------|----------------|----------------|---------|----------|---------|-------------|---------------|-------------|--------|
| Service                     | OS-RNG-SEED-KEY | OS-RNG-STATE | OS-GLOBALPIN | SD-KENC | SD-KMAC | SD-KDEK | SD-SENC        | SD-SMAC        | SD-SDEK        | DAP-SYM | DEM-EDK  | DEM-MAC | DEM-SGV-PRI | DEM-KGS-PRI   | DEM-KAP-PRI | DEM-MK |
| Module Reset                | E<br>W          | ZEG<br>W     |              |         |         |         | Z              | Z              | Z              |         |          |         |             |               |             |        |
| Module Info<br>(Unauth)     |                 |              |              |         |         |         | E <sup>1</sup> | E <sup>1</sup> | E <sup>1</sup> |         |          |         |             |               |             |        |
| Context                     |                 |              |              |         |         |         | Z              | Z              | Z              |         |          |         |             |               |             |        |
| Secure Channel              |                 | EW           |              | E       | E       | E       | GE<br>1        | GE<br>1        | GE<br>1        |         |          |         |             |               |             |        |
| Manage Content              |                 |              | W            | W       | W       | W       | E <sup>1</sup> | E <sup>1</sup> | E <sup>1</sup> | EW      |          |         |             |               |             |        |
| Lifecycle                   | Ζ               | Z            | Z            | Ζ       | Ζ       | -Z-     |                |                |                | Z       | Z        |         | Ζ           | Z             | Z           | Ζ      |
| Module Info<br>(Auth)       |                 |              |              |         |         |         | E <sup>1</sup> | E <sup>1</sup> | E <sup>1</sup> |         |          |         |             |               |             |        |
| Symmetric Cipher            |                 |              | Е            |         |         |         |                |                |                |         | ER<br>WZ |         |             |               |             | Е      |
| Message<br>Authentication   |                 |              |              |         |         |         |                |                |                |         |          | EW<br>Z |             |               |             |        |
| Digital Signature           |                 | EW           | E            |         |         |         |                |                |                |         |          |         | ER<br>WZ    |               |             | E      |
| Generate Key Pair           |                 | EW           | E            |         |         |         |                |                |                |         |          |         |             | GE<br>R<br>WZ |             | E      |
| Key Agreement<br>Primitives |                 |              | E            |         |         |         |                |                |                |         |          |         |             |               | ER<br>WZ    | E      |

#### Table 15 – CSP Access by Service

- G = Generate: The *Module* generates the CSP.
- R = Read: The *Module* reads the CSP (read access to the CSP by an outside entity).
- E = Execute: The *Module* executes using the CSP.
- W = Write: The *Module* writes the CSP. The write access is typically performed after a CSP is imported into the *Module* or when the module overwrites an existing CSP.

<sup>&</sup>lt;sup>1</sup> "E" for Secure Channel keys is included for situations where a Secure Channel has been established and all traffic is received encrypted. The Secure Channel establishment includes authentication to the module.

| Ref: D1314918_MultiApp_V31_FIPS_SP | Rev: 1.12 | July 2016 | Page 20/22 |
|------------------------------------|-----------|-----------|------------|
|                                    |           |           |            |



## FIPS 140-2 Cryptographic Module Non-Proprietary Security Policy

- Z = Zeroize: The *Module* zeroizes the CSP. For the Context service, SD session keys are destroyed on applet deselect (channel closure)
- -- = Not accessed by the service.

### 3. Self-test

#### 3.1 Power-on Self-test

On power on or reset, the *Module* performs self-tests described in Table 16. All KATs must be completed successfully prior to any other use of cryptography by the *Module*. If one of the KATs fails, the *Module* enters the *Card Is Mute* error state.

| Test Target  | Description   |
|--------------|---|
| FW Integrity | 16 bit CRC performed over all code located in EEPROM. This integrity test is not required or performed for code stored in masked ROM code memory.   |
| DRBG         | Performs SP800-90A Health tests with fixed inputs, inclusive of KAT   |
| Triple-DES   | Performs separate encrypt and decrypt KATs using 3-Key TDEA in ECB mode.  |
| AES          | Performs decrypt KAT using an AES 128 key in ECB mode. AES encrypt is self-tested as an embedded algorithm of AES-CMAC.   |
| AES-CMAC     | Performs an AES-CMAC Generate KAT using an AES 128 key. Note that AES-CMAC Verify is identical to a Generate KAT (perform Generate then compare to the input) hence a single KAT verifies both functions. |
| RSA          | Performs separate RSA PKCS#1 signature and verification KATs using an RSA 2048 bit key.   |
| RSA CRT      | Performs RSA PKCS#1 signature KAT using an RSA 2048 bit key.  |
| ECDSA        | Performs separate ECDSA signature and verification KATs using p-224.  |
| ECC CDH      | Performs a KAT for ECC CDH using p-224 keys constituents.   |
| SHA-1, SHA-2 | Performs separate KATs for SHA-1, SHA-256 and SHA-512.  |

#### Table 16 – Power-On Self-Test

#### 3.2 Conditional Self-tests

On every call to the [SP800-90A] CTR DBRG , the *Module* performs a stuck fault test to assure that the output is different than the previous value.

When RSA or ECDSA key pair is generated the Module performs a pairwise consistency test.

When new firmware is loaded into the Module using the *Manage Content* service, the Module verifies the integrity of the new firmware (applet) using MAC verification with the SD-MAC key. Optionally, the Module may also verify a signature of the new firmware (applet) using the DAP-SYM key; the signature block in this scenario is generated by an external entity using the private key corresponding to the symmetric key DAP-SYM.

| Ref: D1314918_MultiApp_V31_FIPS_SP | Rev: 1.12 | July 2016 | Page 21/22 |   |
|------------------------------------|-----------|-----------|------------|---|
|                                    |           |           | -          | 1 |



## FIPS 140-2 Cryptographic Module Non-Proprietary Security Policy

### 4. Physical Security Policy

The *Module* is a single-chip implementation that meets commercial-grade specifications for power, temperature, reliability, and shock/vibrations. The Module uses standard passivation techniques.

The *Module* is designed to be mounted in a plastic smartcard or similar package; physical inspection of the epoxy side of the Module is not practical after mounting. The *Module* also provides a key to protect the *Module* from tamper during transport, and the additional physical protections listed in Section 7 below.

### 5. Operational Environment

The *Module* is designated as a limited operational environment under the FIPS 140-2 definitions. The *Module* includes a firmware load service to support necessary updates. New firmware versions within the scope of this validation must be validated through the FIPS 140-2 CMVP. Any other firmware loaded into this module is out of the scope of this validation and require a separate FIPS 140-2 validation.

### 6. Electromagnetic Interference and Compatibility (EMI/EMC)

The *Module* conforms to the EMI/EMC requirements specified by part 47 Code of Federal Regulations, Part 15, Subpart B, Unintentional Radiators, Digital Devices, Class B.

### 7. Mitigation of Other Attacks Policy

The Module implements defenses against:

- Fault attacks
- Side channel analysis (Timing Analysis, SPA/DPA, Simple/Differential Electromagnetic Analysis)
- Probing attacks
- Card tearing

### 8. Security Rules and Guidance

The Module implementation also enforces the following security rules:

- No additional interface or service is implemented by the *Module* which would provide access to CSPs.
- Data output is inhibited during key generation, self-tests, zeroization, and error states.
- There are no restrictions on which keys or CSPs are zeroized by the zeroization service.
- The *Module* does not support manual key entry, output plaintext CSPs or output intermediate key values.
- Status information does not contain CSPs or sensitive data that if misused could lead to a compromise of the Module.

### END OF DOCUMENT

| Ref: D1314918_MultiApp_V31_FIPS_SP  | Rev: 1.12 | July 2016 | Page 22/22 |  |  |  |  |  |
|---|-----------|-----------|------------|--|--|--|--|--|
| © Convright Complex 2016. May be reproduced only in its entirety [without revision] |           |           |            |  |  |  |  |  |