



Table of Contents

References	
Acronyms and definitions	
1 Introduction	
1.1 Versions and mode of operation	6
1.2.1 Contact-Only Configuration	
1.2.2 Contactless-Only Configuration	8
1.3 Firmware and Logical Cryptographic Boundary	9
2 Cryptographic functionality	10
2.1 Critical Security Parameters	
2.2 Public Keys	
3 Roles, authentication and services	
3.1 Secure Channel Protocol Authentication Method	
3.2 Demonstration Applet Authentication Method	
3.3 Services	
4 Self-test	
4.1 Power-on self-test	
4.2 Conditional self-tests5 Physical security policy	
5 Physical security policy	
7 Electromagnetic interference and compatibility (EMI/EMC)	
8 Mitigation of other attacks policy	
9 Security Rules and Guidance	
, cooding naise and calculate minimum.	0
Table of Tables	
Table 1 - References	5
Table 2 - Acronyms and Definitions	
Table 3 - Security Level of Security Requirements	
Table 4 - Ports and Interfaces	
Table 5 - Ports and Interfaces	
Table 6 - FIPS Approved Cryptographic Functions	11
Table 7 - FIPS Non-Approved But Allowed Cryptographic Functions	11
Table 8 - Cryptographic Functions Disallowed per NIST SP 800-131A Transitions	12
Table 9 - Critical Security Parameters	
Table 10 - Public Keys	
Table 11 - Roles Supported by the Module	
Table 12 - Unauthenticated Services	
Table 13 - Authenticated Services	
Table 14 - CSP Access by Service	
· · · · · · · · · · · · · · · · · · ·	
Table 15 - Power-On Self-Test	1/

Ref: D1244115_MultiApp_V3_FIPS_SP	Rev: 1.4	30 June 2014	Page 2/18
© Copyright Gemalto 2014. May be	reproduced only in its entirety [w	vithout revision].	



Table of Figures

Figure 1 - Physical Form of the Contact-Only Module	. 7
Figure 2 - Physical Form of the Contactless-Only Module	. 8
Figure 3 - Module Block Diagram	. 9



References

Reference	Full Specification Name
[FIPS140-2]	NIST, Security Requirements for Cryptographic Modules, May 25, 2001
[GlobalPlatform]	GlobalPlatform Consortium: GlobalPlatform Card Specification 2.1.1, March 2003, http://www.globalplatform.org GlobalPlatform Consortium: GlobalPlatform Card Specification 2.1.1 Amendment A, March 2004
[ISO 7816]	ISO/IEC 7816-1: 1998 Identification cards Integrated circuit(s) cards with contacts Part 1: Physical characteristics ISO/IEC 7816-2:2007 Identification cards Integrated circuit cards Part 2: Cards with contacts Dimensions and location of the contacts ISO/IEC 7816-3:2006 Identification cards Integrated circuit cards Part 3: Cards with contacts Electrical interface and transmission protocols ISO/IEC 7816-4:2005 Identification cards Integrated circuit cards Part 4: Organization, security and commands for interchange
[ISO 14443]	Identification cards Contactless integrated circuit cards Proximity cards ISO/IEC 14443-1:2008 Part 1: Physical characteristics ISO/IEC 14443-2:2010 Part 2: Radio frequency power and signal interface ISO/IEC 14443-3:2011 Part 3: Initialization and anticollision ISO/IEC 14443-4:2008 Part 4: Transmission protocol
[JavaCard]	Java Card 2.2.2 Runtime Environment (JCRE) Specification Java Card 2.2.2 Virtual Machine (JCVM) Specification Java Card 2.2.2 Application Programming Interface Published by Sun Microsystems, March 2006
[SP800-131A]	Transitions: Recommendation for Transitioning the Use of Cryptographic Algorithms and Key Lengths, January 2011
[ANS X9.31]	American Bankers Association, <i>Digital Signatures Using Reversible Public Key Cryptography for the Financial Services Industry (rDSA)</i> , ANSI X9.31-1998 - Appendix A.2.4.
[SP 800-67]	NIST Special Publication 800-67, <i>Recommendation for the Triple Data Encryption Algorithm (TDEA) Block Cipher</i> , version 1.2, July 2011
[FIPS113]	NIST, Computer Data Authentication, FIPS Publication 113, 30 May 1985.
[FIPS 197]	NIST, Advanced Encryption Standard (AES), FIPS Publication 197, November 26, 2001.
[PKCS#1]	PKCS #1 v2.1: RSA Cryptography Standard, RSA Laboratories, June 14, 2002
[FIPS 186-2]	NIST, <i>Digital Signature Standard (DSS)</i> , FIPS Publication 186-2, January, 2000 with Change Notice 1. (DSA, RSA and ECDSA)
[SP 800-56A]	NIST Special Publication 800-56A, <i>Recommendation for Pair-Wise Key Establishment Schemes Using Discrete Logarithm Cryptography</i> , March 2007
[FIPS 180-3]	NIST, Secure Hash Standard, FIPS Publication 180-3, October 2008

Ref: D1244115_MultiApp_V3_FIPS_SP	Rev: 1.4	30 June 2014	Page 4/18	
© Copyright Gemalto 2014. May be	© Copyright Gemalto 2014. May be reproduced only in its entirety [without revision].			



Reference	Full Specification Name
[AESKeyWrap]	NIST, AES Key Wrap Specification, 16 November 2001. This document defines symmetric key wrapping, Use of 2-Key TDEA in lieu of AES is described in [IG] D.2.
[IG]	NIST, Implementation Guidance for FIPS PUB 140-2 and the Cryptographic Module Validation Program, last updated 2 May 2012.

Table 1 - References

Acronyms and definitions

Acronym	Definition
API	Application Programming Interface
СМ	Card Manager, see [GlobalPlatform]
CSP	Critical Security Parameter
DAP	Data Authentication Pattern, see [GlobalPlatform]
DPA	Differential Power Analysis
GP	Global Platform
HID	Human Interface Device (Microsoftism)
IC	Integrated Circuit
ISD	Issuer Security Domain, see [GlobalPlatform]
KAT	Known Answer Test
OP	Open Platform (predecessor to Global Platform)
PCT	Pairwise Consistency Test
PKI	Public Key Infrastructure
SCP	Secure Channel Protocol, see [GlobalPlatform]
SPA	Simple Power Analysis

Table 2 - Acronyms and Definitions

Ref: D1244115_MultiApp_V3_FIPS_SP	Rev: 1.4	30 June 2014	Page 5/18
© Copyright Gemalto 2014. May be	reproduced only in its entirety [w	vithout revision].	



1 Introduction

This document defines the Security Policy for the Gemalto MultiApp V3 cryptographic module, hereafter denoted *the Module*. The Module, validated to FIPS 140-2 overall Level 3, is a single chip smartcard module implementing the Global Platform operational environment, with Card Manager and a Demonstration Applet.

The Demonstration Applet is available only to demonstrate the complete cryptographic capabilities of the Module for FIPS 140-2 validation, and is not intended for general use. The term *platform* herein is used to describe the chip and operational environment, not inclusive of the Demonstration Applet.

The Module is a limited operational environment under the FIPS 140-2 definitions. The Module includes a firmware load function to support necessary updates. New firmware versions within the scope of this validation must be validated through the FIPS 140-2 CMVP. Any other firmware loaded into this module is out of the scope of this validation and requires a separate FIPS 140-2 validation.

The FIPS 140-2 security levels for the Module are as follows:

Security Requirement	Security Level
Cryptographic Module Specification	3
Cryptographic Module Ports and Interfaces	3
Roles, Services, and Authentication	3
Finite State Model	3
Physical Security	3
Operational Environment	N/A
Cryptographic Key Management	3
EMI/EMC	3
Self-Tests	3
Design Assurance	3
Mitigation of Other Attacks	3

Table 3 - Security Level of Security Requirements

1.1 Versions and mode of operation

Hardware: M7820 SLE78CLX1600P (Contact-only),

M7820 SLE78CLX1600P (Contactless-only)

Firmware: MultiApp V3.0, Demonstration Applet version V1.2

The Module implements only an Approved mode of operation, as delivered from the manufacturing environment. The explicit indicator of FIPS mode is available using the *Module Information* service (specifically, the GET DATA command with tag 0103). The Module responds with a multi-byte data set; the most significant bit of the 5th byte set to 1 is the explicit indicator of the FIPS Approved mode.

Specifically, the first five bytes will be:

B0 85 43 3F 81 (represented in hexadecimal, with the 5th byte shown in bold red font) where the 5th byte is 1000 0001 (represented in binary, with FIPS Approved mode indicator in bold red font).

Ref: D1244115_MultiApp_V3_FIPS_SP	Rev: 1.4	30 June 2014	Page 6/18
© Copyright Gemalto 2014. May be	reproduced only in its entirety [w	vithout revision].	

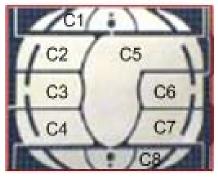


1.2 Hardware and Physical Cryptographic Boundary


1.2.1 Contact-Only Configuration

The Contact-only Module, intended for use in a plastic card body, is a single integrated circuit die wire-bonded to a frame connected to a contact plate, enclosed in epoxy. The cryptographic boundary is the contact plate surface on the top side, and the surface of the epoxy on the bottom side. The physical form of the Module is depicted in Figure 1.

The Module relies on [ISO 7816] card readers as input/output devices.







Bottom (Epoxy)

Figure 1 - Physical Form of the Contact-Only Module

Contact No.	Description	Logical interface type
C1	VCC (supply voltage)	Power
C2	RST (Reset signal)	Control in
C3	CLK (Clock signal)	Control in
C4	Not connected	N/A
C5	GND (Ground)	N/A
C6	Not connected	N/A
C7	1/0	Data in, data out, control in, status out
C8	Not connected	N/A


Table 4 - Ports and Interfaces

Ref: D1244115_MultiApp_V3_FIPS_SP	Rev: 1.4	30 June 2014	Page 7/18
© Copyright Gemalto 2014. May be	reproduced only in its entirety [w	vithout revision].	



1.2.2 Contactless-Only Configuration

The Contactless-only Module, intended for use in a plastic card body, is a single integrated circuit die wire-bonded to a frame connected to an antenna coil connection plate, enclosed in epoxy. The cryptographic boundary is the antenna coil connection plate surface on the top side, and the epoxy surface on the bottom side. The physical form of the Module is depicted in Figure 2.







Bottom (Epoxy Coating)

Figure 2 - Physical Form of the Contactless-Only Module

Contact No.	Description	Logical interface type
LA, LB	Antenna coil connects	Power, data in, data out, control in, status out

Table 5 - Ports and Interfaces

Ref: D1244115_MultiApp_V3_FIPS_SP	Rev: 1.4	30 June 2014	Page 8/18
© Copyright Gemalto 2014. May be	reproduced only in its entirety [w	vithout revision].	



1.3 Firmware and Logical Cryptographic Boundary

Figure 2 depicts the Module operational environment and applets.

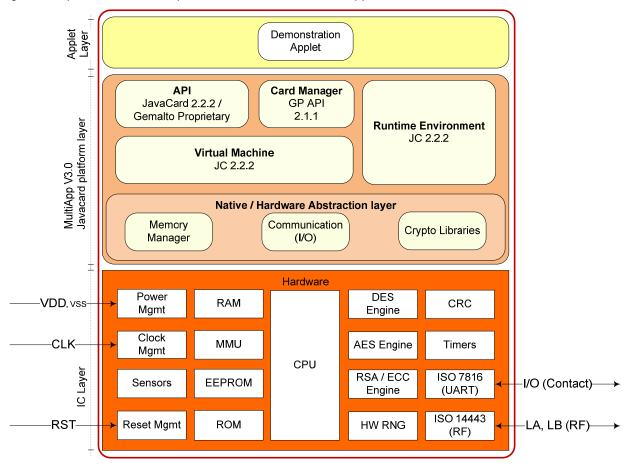


Figure 3 - Module Block Diagram

The JavaCard API is an internal interface, available to applets. Only applet services are available at the card edge (the interfaces that cross the cryptographic boundary). The Cryptography Libraries implement the algorithms listed in Section 2. The Javacard Runtime Environment implements the dispatcher, registry, loader, and logical channel functionalities. The Virtual Machine implements the byte code interpreter, firewall, exception management and byte code optimizer functionalities.

The Card Manager is the card administration entity, allowing authorized users to manage the card content, keys, and life cycle states. The Card Manager behaves similarly to an applet, but is properly represented as a constituent of the platform. The Memory Manager implements functions such as memory access, allocation, deletion and garbage collection.

The Communication handler implements the ISO 7816 and ISO 14443 communications protocols.

The Module memory configuration is 280 Kb ROM, 7872 bytes RAM, and 160 Kb NVM.

Section 3 describes applet functionality in greater detail.

Ref: D1244115_MultiApp_V3_FIPS_SP	Rev: 1.4	30 June 2014	Page 9/18
© Copyright Gemalto 2014. May be	reproduced only in its entirety [w	vithout revision].	



2 Cryptographic functionality

The Module operating system implements the *FIPS Approved* and *Non-Approved but Allowed* cryptographic function listed in Table 6 and Table 7 below.

Algorithm	Description	Cert #
PRNG	[ANSI X9.31] AES-128 Pseudo Random number generator.	1128
Triple-DES	[SP 800-67] Triple Data Encryption Algorithm. The Module supports the 2-Key ¹ and 3-Key options; CBC and ECB modes. Note that the Module does not support a mechanism that would allow collection of plaintext / ciphertext pairs aside from authentication, limited in use by a counter.	1413
Triple-DES MAC	[FIPS113] Triple-DES Message Authentication Code. Vendor affirmed, based on validated Triple-DES.	1413
AES	[FIPS 197] Advanced Encryption Standard algorithm. The Module supports 128-, 192- and 256-bit key lengths with ECB and CBC modes.	2261
AES CMAC	[SP 800-38D] The Module supports 128-, 192- and 256-bit key lengths.	2261
SHA-1 SHA-2	[FIPS 180-2] Secure Hash Standard compliant one-way (hash) algorithms. The module supports the SHA-1 (160-bit) and all SHA-2 (224-bit, 256-bit, 384-bit and 512-bit) variants.	1946
RSA	 [FIPS 186-2] [PKCS#1] RSA algorithms. Key pair generation using 2048-bit keys; Signature generation using 2048-bit keys with SHA-2; Signature verification using 1024-, 2048-, 3072-and 4096-bit keys (any SHA size). [FIPS 186-4] [PKCS#1] RSA algorithms. Key pair generation using 2048-bit keys; Signature generation using 2048-bit keys with SHA-2; Signature verification using 1024-, 2048-and 3072-bit keys (any SHA size). This algorithm implementation has been CAVP validated for conformance to [FIPS 186-2] and [FIPS 186-4], because the module supports the 4096 bit key size which is not testable under [FIPS 186-4]. 	1287
RSA CRT	 [FIPS 186-2] [PKCS#1] RSA CRT algorithms. Key pair generation using 2048-bit keys; Signature generation using 2048-bit, 3072-bit and 4096-bit keys with SHA-2. [FIPS 186-4] [PKCS#1] RSA CRT algorithms. Key pair generation using 2048-bit keys; Signature generation using 2048-and 3072-bit keys with SHA-2; Signature verification using 1024-, 2048-and 3072-bit keys (any SHA size). This algorithm implementation has been CAVP validated for conformance to [FIPS 186-2] and [FIPS 186-4], because the module supports the 4096 bit key size which is not testable under [FIPS 186-4]. 	1288

¹ Per NIST SP 800-131A: Through December 31, 2015, the use of 2-key Triple DES for encryption is restricted: the total number of blocks of data encrypted with the same cryptographic key shall not be greater than 2²⁰. *After December 31, 2015, 2-key Triple DES shall not be used for encryption.* Decryption using 2-key Triple DES is allowed for legacy-use.

Ref: D1244115_MultiApp_V3_FIPS_SP	Rev: 1.4	30 June 2014	Page 10/18
© Copyright Gemalto 2014. May be	reproduced only in its entirety [w	vithout revision].	



Algorithm	Description	Cert #
ECDSA	 [FIPS 186-4] Elliptic Curve Digital Signature Algorithm using the NIST defined curves. Key pair generation using P-224, P-256, P-384, and P-521; Signature generation using P-224, P-256, P-384, and P-521 with SHA-2; Signature verification using P-192, P-224, P-256, P-384, and P-521 (any SHA size). 	363
ECC CDH	[SP 800-56A] The Section 5.7.1.2 ECC CDH Primitive using the NIST defined curves: P-224, P-256, P-384 and P-521.	41 (CVL)

Table 6 - FIPS Approved Cryptographic Functions

Algorithm	Description
EC DH	Elliptic Curve Diffie-Hellman key agreement, non-compliant to SP 800-56A as allowed by IG D.8 Scenario 4 and SP 800-131A. Used for demonstration purposes only in the Demonstration Applet. EC Diffie-Hellman using P-256, P-384, and P-521 curves (key agreement; key establishment methodology provides 112 to 256 bits of encryption strength).
Symmetric key wrap	The Module supports symmetric key wrapping using 2-Key TDEA or AES-128, as allowed by IG D.9. Triple-DES (Cert. #1413, key wrapping; key establishment methodology provides 112 bits ² of encryption strength) AES (Cert. #2261, key wrapping; key establishment methodology provides 128 bits of encryption strength)

Table 7 - FIPS Non-Approved But Allowed Cryptographic Functions

The module implements algorithms, modes and key sizes that are Disallowed as of January 1, 2014 per the NIST SP 800-131A transitions. Algorithms providing less than 112 bits of security strength (Disallowed per NIST SP 800-131A) are not allowed in the FIPS Approved mode of operation for use by Federal agencies. The Disallowed algorithms, modes and key sizes are listed in Table 8 below.

Algorithm	Description	Cert #
RSA	 [FIPS 186-2] [PKCS#1] RSA algorithms. Key pair generation using 1024-bit keys; Signature generation using 1024-bit keys with SHA-1/SHA-2 and 2048-bit keys with SHA-1. [FIPS 186-4] [PKCS#1] RSA algorithms. Key pair generation using 1024-bit keys; Signature generation using 1024-bit keys with SHA-1/SHA-2 and 2048-bit keys with SHA-1. 	1287

² The Module claims 112-bit security strength for its 2-Key Triple-DES operations, as the meet-in-the-middle attack rationale described in SP 800-131A does not apply unless the attacker has access to encrypt/decrypt pairs.

Ref: D1244115_MultiApp_V3_FIPS_SP	Rev: 1.4	30 June 2014	Page 11/18
© Copyright Gemalto 2014. May be	reproduced only in its entirety [w	vithout revision].	



Algorithm	Description	Cert #
RSA CRT	 [FIPS 186-2] [PKCS#1] RSA CRT algorithms. Key pair generation using 1024-bit keys; Signature generation using 1024-bit keys with SHA-1/SHA-2 and 2048-bit (or larger) keys with SHA-1. [FIPS 186-4] [PKCS#1] RSA CRT algorithms. Key pair generation using 1024-bit keys; Signature generation using 1024-bit keys with SHA-1/SHA-2 and 2048-bit (or larger) RSA keys with SHA-1. 	1288
ECDSA	 [FIPS 186-4] Elliptic Curve Digital Signature Algorithm. Key pair generation using P-192; Signature generation using P-192 with SHA-1/SHA-2 and P-224, P-256, P-384, and P-521 with SHA-1. 	363
ECC CDH	[SP 800-56A] The Section 5.7.1.2 ECC CDH Primitive using P-192.	41 (CVL)
EC DH	Elliptic Curve Diffie-Hellman key agreement, non-compliant to SP 800-56A. Used for demonstration purposes only in the Demonstration Applet. EC Diffie-Hellman using P-192 curve (key agreement; key establishment methodology provides <112 bits of encryption strength; non-compliant).	N/A
FFC DH	Finite Field Cryptography Diffie-Hellman key agreement, non-compliant to SP 800-56A. Used for demonstration purposes only in the Demonstration Applet. Diffie-Hellman using 1024-bit modulus size (key agreement; key establishment methodology provides 80 bits of encryption strength; non-compliant).	N/A

Table 8 - Cryptographic Functions Disallowed per NIST SP 800-131A Transitions

2.1 Critical Security Parameters

All CSPs used by the Module are described in this section. All usage of these CSPs by the Module are described in the services detailed in Section 4. In the tables below, the OS prefix denotes operating system, the SD prefix denotes the Global Platform Security Domain, the DAP prefix denotes the Global Platform Data Authentication Protocol, and the DEM prefix denotes a Demonstration Applet CSP.

Key	Description / Usage
OS-RNG-SEED-KEY	[ANS X9.31] RNG AES-128 seed key.
OS-RNG-STATE	[ANS X9.31] RNG 128-bit block and 128-bit counter values.
OS-GLOBALPIN	6 to 16 byte Global PIN value. Character space is not restricted by the module.
SD-KENC	2-Key Triple-DES (SCP01/02) or AES-128/192/256 (SCP03) encryption master key, used to derive SD-SENC.
SD-KMAC	2-Key Triple-DES (SCP01/02) or AES-128/192/256 (SCP03) Security Domain MAC master key, used to derive SD-SMAC.
SD-KDEK	2-Key Triple-DES (SCP01/02) or AES-128/192/256 (SCP03) Security Domain sensitive data decryption key.

Ref: D1244115_MultiApp_V3_FIPS_SP	Rev: 1.4	30 June 2014	Page 12/18
© Copyright Gemalto 2014. May be	reproduced only in its entirety [w	vithout revision].	



Key	Description / Usage
SD-SENC	2-Key Triple-DES (SCP01/02) or AES-128/192/256 (SCP03) Security Domain session decryption key, used to decrypt secure channel messages.
SD-SMAC	2-Key Triple-DES (SCP01/02) or AES-128/192/256 (SCP03) Security Domain session MAC key, used to verify secure channel message integrity.
SD-SDEK	2-Key TDES (SCP01) or AES-128/192/256 (SCP03) Session DEK key used by the CO role to decrypt CSPs.
DAP-SYM	2-Key TDES (SCP01/02) or AES-128/192/256 (SCP03) key optionally loaded in the field and used to verify the MAC of packages loaded into the Module.
DEM-EDK	2-Key Triple-DES (SCP01/02) or AES-128/192/256 (SCP03) encryption / decryption key used by the Demonstration Applet <i>Symmetric Cipher</i> service.
DEM-KAP-PRI*	P-192, P-224, P-256, P-384, P-521 ECDSA private key used by the Demonstration Applet Key Agreement Primitives service.
DEM-KGS-PRI*	1024- or 2048-bit RSA or P-192, P-224, P-256, P-384, P-521 ECDSA private key used by Demonstration Applet <i>Generate Asymmetric Key Pair</i> service.
DEM-MAC	2-Key Triple-DES MAC (SCP01/02) or AES-128/192/256 CMAC (SCP03) key used by Demonstration Applet <i>Message Authentication</i> service.
DEM-MK	2-Key Triple-DES master key used to encrypt or decrypt Demonstration Applet CSPs exported out of or imported into the Module.
DEM-SGV-PRI*	1024-, 2048-, 3072-, 4096-bit RSA or P-192, P-224, P-256, P-384, P-521 ECDSA private key used by Demonstration Applet Asymmetric Signature service.

Table 9 - Critical Security Parameters

2.2 Public Keys

Key	Description / Usage
DAP-SV-PUB	RSA 1024 GlobalPlatform Data Authentication Public Key used to verify the signature of packages loaded into the Module.
DEM-KAP-PUB	P-192, P-224, P-256, P-384, P-521 ECDSA public key used by the Demonstration Applet <i>Key Agreement Primitives</i> service.
DEM-KGS-PUB	1024-, 2048-bit RSA or P-192, P-224, P-256, P-384, P-521 ECDSA public key used by Demonstration Applet <i>Generate Asymmetric Key Pair</i> service.
DEM-SGV-PUB	1024-, 2048-, 3072-, 4096-bit RSA or P-192, P-224, P-256, P-384, P-521 ECDSA public key used by Demonstration Applet Asymmetric Signature service.

Table 10 - Public Keys

Ref: D1244115_MultiApp_V3_FIPS_SP	Rev: 1.4	30 June 2014	Page 13/18		
© Copyright Gemalto 2014. May be reproduced only in its entirety [without revision].					

^{*} CSPs impacted by the SP 800-131A algorithm transitions. It is the responsibility of the module operator to ensure that algorithms, modes, and key sizes Disallowed per NIST SP 800-131A are not used (see Table 8).



3 Roles, authentication and services

The Module:

- Does not support a maintenance role.
- Clears previous authentications on power cycle.
- Supports Global Platform SCP logical channels, allowing concurrent operators in a limited fashion.

Authentication of each operator and their access to roles and services is as described below, independent of logical channel usage. Only one operator at a time is permitted on a channel.

Applet deselection (including Card Manager), card reset or power down terminates the current authentication; re-authentication is required after any of these events for access to authenticated services.

Authentication data is encrypted during entry (by SD-SDEK), is stored in plaintext and is only accessible by authenticated services.

Table 11 lists all operator roles supported by the Module.

Role ID	Role Description
СО	Cryptographic Officer - role that manages Module content and configuration, including issuance and management of Module data via the ISD. Authenticated as described in <i>Secure Channel Protocol Authentication</i> below.
User	User - The User role for FIPS 140-2 validation purposes, authenticated as described in Demonstration Applet Authentication below.

Table 11 - Roles Supported by the Module

3.1 Secure Channel Protocol Authentication Method

The Secure Channel Protocol authentication method is provided by the *Secure Channel* service. The SD-KENC and SD-KMAC keys are used to derive the SD-SENC and SD-SMAC keys, respectively. The SD-SENC key is used to create a cryptogram; the external entity participating in the mutual authentication also creates this cryptogram. Each participant compares the received cryptogram to the calculated cryptogram and if this succeeds, the two participants are mutually authenticated (the external entity is authenticated to the Module in the CO role).

[SP 800-131A] Section A.1 provides the NIST rationale for 2-Key TDEA security strength. The Module encrypts a total of one block (the mutual authentication cryptogram) over the life of the session encryption key; no decrypted data is output by the Module. The Module claims 112-bit security strength for its 2-Key TDEA operations, as the meet-in-the-middle attack rationale described in [SP 800-131A] does not apply unless the attacker has access to encrypt/decrypt pairs.

The probability that a random attempt will succeed using this authentication method is:

- $1/2^64 = 5.4E-20$ (for 2-Key Triple-DES SD-KENC/SD-SENC)
- 1/2¹²⁸ = 2.9E-39 (for any of AES-128/192/256 SD-KENC/SD-SENC, assuming a 128-bit block)

The Module enforces a maximum of 255 failed SCP authentication attempts. The probability that a random attempt will succeed over a one minute interval is:

- 255/2⁶⁴ = 1.30E-18 (for 2-Key Triple-DES SD-KENC/SD-SENC)
- 255/2^128 = 7.5E-37 (for any of AES-128/192/256 SD-KENC/SD-SENC, assuming a 128-bit block)

Ref: D1244115_MultiApp_V3_FIPS_SP	Rev: 1.4	30 June 2014	Page 14/18		
© Copyright Gemalto 2014. May be reproduced only in its entirety [without revision].					



3.2 Demonstration Applet Authentication Method

This authentication method compares a PIN value sent to the Module over an encrypted channel to the stored OS-GLOBALPIN value; if the two values are equal, the operator is authenticated. This method is used in the Demonstration Applet services to authenticate to the User role.

The module enforces OS-GLOBALPIN string length of 6 bytes minimum (16 bytes maximum), allowing all characters, so the strength of this authentication method is as follows:

- The probability that a random attempt at authentication will succeed is 1/256^6.
- Based on a maximum count of 15 for consecutive failed service authentication attempts, the probability that a random attempt will succeed over a one minute period is 15/256⁶.

3.3 Services

All services implemented by the Module are listed in the tables below.

Service	Description
Context	Select an applet or manage logical channels.
Module Info (Unauth)	Read unprivileged data objects, e.g. module configuration or status information.
Module Reset	Power cycle or reset the Module. Includes Power-On Self-Test.

Table 12 - Unauthenticated Services

Service	Description	СО	User
Lifecycle	Modify the card or applet life cycle status.	Х	
Manage Content	Load and install application packages and associated keys and data.	Х	
Module Info (Auth)	Read module configuration or status information (privileged data objects)	Х	
Secure Channel	Establish and use a secure communications channel.	Х	
Digital Signature*	Demonstrate RSA and ECDSA digital signature generation and verification.		Х
Generate Key Pair*	Demonstrate RSA and ECDSA key generation		Х
Key Agreement*	Demonstrate Approved FFC and EC Diffie-Hellman key agreement.		Χ
Message Authentication	Demonstrate Triple-DES Mac and AES CMAC.		Х
Symmetric Cipher	Demonstrate use of Triple-DES and AES for encryption and decryption.		Х

Table 13 - Authenticated Services

Ref: D1244115_MultiApp_V3_FIPS_SP	Rev: 1.4	30 June 2014	Page 15/18		
© Copyright Gemalto 2014. May be reproduced only in its entirety [without revision].					

^{*} Services impacted by the SP 800-131A algorithm transitions. It is the responsibility of the module operator to ensure that algorithms, modes, and key sizes Disallowed per NIST SP 800-131A are not used (see Table 8).



						CS	SPs .									
Service	OS-RNG-SEED-KEY	OS-RNG-STATE	OS-GLOBALPIN	SD-KENC	SD-KMAC	SD-KDEK	SD-SENC	SD-SMAC	SD-SDEK	DAP-SYM	DEM-EDK	DEM-MAC	DEM-SGV-PRI	DEM-KGS-PRI	DEM-KAP-PRI	DEM-MK
Module Reset	E W	ZEG W					Z	Z	Z							
Module Info (Unauth)							E ³	E ¹	E ¹							
Context							Z	Z	Z							
Secure Channel		EW		Е	Е	Е	GE ¹	GE ¹	GE ¹							
Manage Content			W	W	W	W	E ¹	E ¹	E ¹	EW						
Lifecycle	Z	Z	Z	Z	Z					Z	Z		Z	Z	Z	Z
Module Info (Auth)		-	-				E ¹	E ¹	E ¹							
Symmetric Cipher			Е								EW Z					Е
Message Authentication												EW Z				
Digital Signature		EW	E										ER WZ			Е
Generate Key Pair		EW	E											GE RW Z		E
Key Agreement Primitives			E												ER WZ	E

Table 14 - CSP Access by Service

- G = Generate: The Module generates the CSP.
- R = Read: The Module reads the CSP (read access to the CSP by an outside entity).
- E = Execute: The Module executes using the CSP.
- W = Write: The Module writes the CSP. The write access is typically performed after a CSP is imported into the Module or when the module overwrites an existing CSP.
- Z = Zeroize: The module zeroizes the CSP. For the Context service, SD session keys are destroyed on applet deselect (channel closure)
- -- = Not accessed by the service.

³ "E" for Secure Channel keys is included for situations where a Secure Channel has been established and all traffic is received encrypted. The Secure Channel establishment includes authentication to the module.

Ref: D1244115_MultiApp_V3_FIPS_SP	Rev: 1.4	30 June 2014	Page 16/18		
© Copyright Gemalto 2014. May be reproduced only in its entirety [without revision].					



4 Self-test

4.1 Power-on self-test

On power-on or reset, the Module performs self-tests as described in Table 15 below. All KATs must be completed successfully prior to any other use of cryptography by the Module. If one of the KATs fails, the Module enters the *Card Is Mute* error state.

Test Target	Description
FW integrity	16 bit CRC performed over all code located in EEPROM. This integrity test is not required or performed for code stored in masked ROM code memory.
ANS X9.31	Performs a KAT using fixed values of OS-RNG-SEED and OS-RNG-STATE.
Triple-DES	Performs separate encrypt and decrypt KATs using 3-Key TDEA in ECB mode.
AES	Performs decrypt KAT using an AES 128 key in ECB mode. AES encrypt is self-tested as an embedded algorithm of AES-CMAC.
AES CMAC	Performs an AES-CMAC Generate KAT using an AES 128 key. Note that AES-CMAC Verify is identical to a Generate KAT (perform Generate then compare to the input) hence a single KAT verifies both functions.
ECDSA	Performs separate ECDSA signature and verification KATs using p-224.
RSA	Performs separate RSA PKCS#1 signature and verification KATs using an RSA 2048 bit key.
RSA CRT	Performs RSA PKCS#1 signature KAT using an RSA 2048-bit key.
SHA-1, SHA-2	Performs separate KATs for SHA-1, SHA-256 and SHA-512.
ECC CDH	Performs a KAT for ECC CDH using p-224 keys constituents.

Table 15 - Power-On Self-Test

4.2 Conditional self-tests

On every call to the ANSI X9.31 RNG, the Module performs the AS09.42 RNG test to assure that the output is different than the previous value.

When an RSA or ECDSA key pair is generated the Module performs a pairwise consistency test.

When new firmware is loaded into the Module using the *Manage Content* service, the Module verifies the integrity of the new firmware (applet) using MAC verification with the SD-SMAC key. Optionally, the Module may also verify a signature of the new firmware (applet) using the DAP-SV-PUB public key or the DAP-SYM key; the signature block in this scenario is generated by an external entity using the private key corresponding to DAP-SV-PUB or the symmetric DAP-SYM.



5 Physical security policy

The Module is a single-chip implementation that meets commercial-grade specifications for power, temperature, reliability, and shock/vibrations. The Module uses standard passivation techniques

The Module is designed to be mounted in a plastic smartcard or similar package; physical inspection of the epoxy side of the Module is not practical after mounting. The Module also provides a key to protect the Module from tamper during transport and the additional physical protections listed in Section 8 below.

<u>Note</u>: Module hardness testing was only performed at ambient temperature; no assurance is provided for Level 3 hardness conformance at any other temperature.

6 Operational environment

The Module is designated as a limited operational environment under the FIPS 140-2 definitions. The Module includes a firmware load service to support necessary updates. New firmware versions within the scope of this validation must be validated through the FIPS 140-2 CMVP. Any other firmware loaded into this module is out of the scope of this validation and require a separate FIPS 140-2 validation.

7 Electromagnetic interference and compatibility (EMI/EMC)

The Module conforms to the EMI/EMC requirements specified by part 47 Code of Federal Regulations, Part 15, Subpart B, Unintentional Radiators, Digital Devices, Class B.

8 Mitigation of other attacks policy

The Module implements defenses against:

- Fault attacks
- Side channel analysis (Timing Analysis, SPA/DPA, Simple/Differential Electromagnetic Analysis)
- Probing attacks
- Card tearing

9 Security Rules and Guidance

The Module implementation also enforces the following security rules:

- No additional interface or service is implemented by the Module which would provide access to CSPs.
- Data output is inhibited during key generation, self-tests, zeroization, and error states.
- There are no restrictions on which keys or CSPs are zeroized by the zeroization service.
- The module does not support manual key entry, output plaintext CSPs or output intermediate key values.
- Status information does not contain CSPs or sensitive data that if misused could lead to a compromise
 of the module.

END OF DOCUMENT

Ref: D1244115_MultiApp_V3_FIPS_SP	Rev: 1.4	30 June 2014	Page 18/18	
© Copyright Gemalto 2014. May be reproduced only in its entirety [without revision].				